HAYES ORIGINAL FLYWHEEL COUPLINGS



Hayes Manufacturing, Inc. 6875 US Highway 131 Fife Lake, MI 49633

www.hayescouplings.com

Phone: 231-879-3372 | Fax: 231-879-4330



6875 US Highway 131 Fife Lake, MI 49633

Phone: 231-879-3372 | Fax: 231-879-4330

www.hayescouplings.com



Original Flywheel Couplings

There are thousands of Hayes Original Flywheel Couplings in service throughout the world. They are used in gas and tough diesel engine applications where torsional vibration occurs. Our flexible neoprene elements absorb vibration and reduce shock loads, while providing a steady dampening effect.

Hayes couplings take up very little space while transmitting a surprising amount of torque. They're available with a wide variety of spline and bores & keys that come ready to bolt to your flywheel. The splines do not lock onto the shaft in order to allow for any axial movement. This is similar to a drive shaft assembly in automotive applications.

All components have been designed for maximum life (when operated at normal engine speeds, torque, alignment, and appropriately serviced). Please call your local distributor or our factory for assistance.

Design Characteristics:

Steel Yellow Zinc (Trivalent by 1-1-07) Flywheel Plate

- Sturdy, steel plate for continuous load support
- Yellow Zinc (Trivalent by I-I-07) plating to protect against corrosive wear

Drive Hub

- Precision machined for consistent quality
- Heat-treated splines to prevent premature shaft wear
- Two set screws for clamping bore and key applications
- Large driving surfaces for easy installation and longer drive life
- Splined and bore and key options for your specific applications
- Multiple hub lengths allow for easy installation in any standard SAE or non-standard application

Features and Advantages:

- Absorbs vibration and shock loads to optimize the life of your pump components
- Provides a steady dampening effect under load
- Rugged steel construction
- Eliminates human error with our easy, one-piece design (perfect for a production environment)!
- Operating temperatures: -40 to +220 F
- Various series for standard SAE flywheels and non-standard flywheels (including engine housings)
- Competitively priced and normally in stock
- Spline lubrication including the coupling assembly

Applications:

- Our one-piece coupling is used on off-highway construction equipment
- Aerial lifts, bucket loaders, skid-steer loaders, excavators, sweepers, wheeled loaders, and more.
- Consult factory for applications not listed

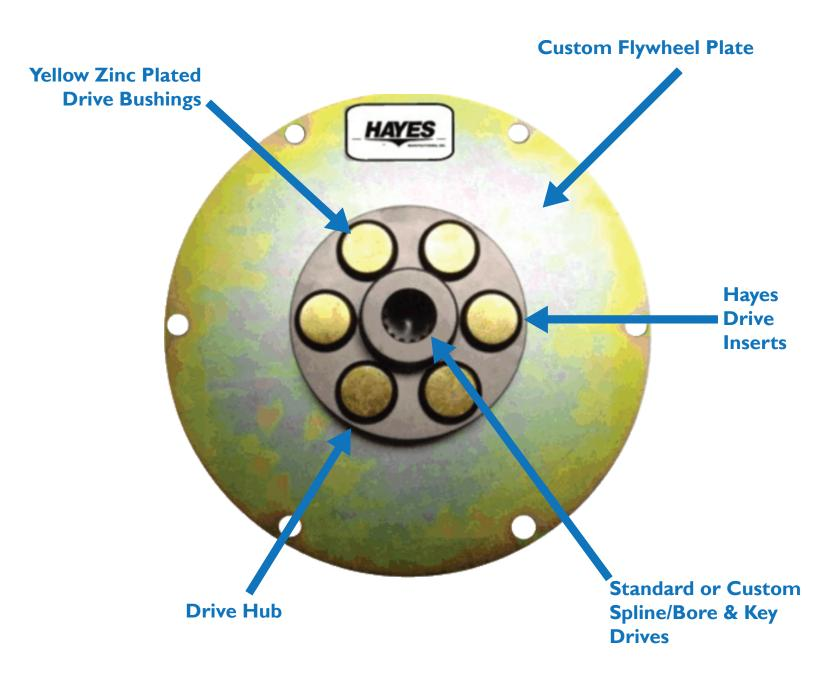
CALL US TO DISCUSS YOUR SPECIFIC APPLICATION REQUIREMENTS

6875 US Highway 131 Fife Lake, MI 49633

Phone: 231-879-3372 | Fax: 231-879-4330

www.hayescouplings.com





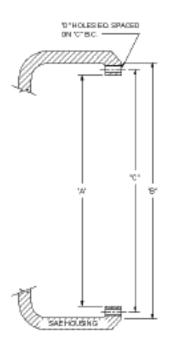
6875 US Highway 131 Fife Lake, MI 49633

Phone: 231-879-3372 | Fax: 231-879-4330

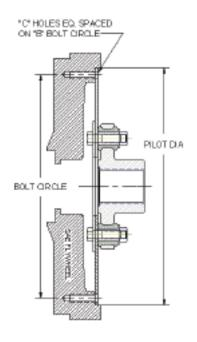
www.hayescouplings.com



Standard SAE Flywheel Coupling and Pump Mount Information



HAYES SAE PUMP MOUNTING PLATE DIMENSIONS							
HOUSING SIZE	"A" PILOT	"B" O.D.	"C" B.C.	PLATE THICKNESS	"D" MOUN PLATE HO		
					# OF HOLES	SIZE	
1	20.125	21.750	20.875	1" OR 5/8"	12	31/64	
2	17.625	19.250	18.375	1" OR 5/8"	12	27/64	
3	16.125	17.750	16.875	5/8"	12	27/64	
4	14.250	15.880	15.000	5/8"	12	27/64	
5	12.375	14.000	13.130	5/8"	8	27/64	
6	10.500	12.120	11.250	5/8"	8	27/64	



HAYES SAE FLYWHEEL PLATE DIMENSIONS						
SAE FLYWHEEL SIZE J620	"A" O.D.	*B* B.C.	# OF HOLES	"C" HOLE SIZE		
6-1/2	8.499	7.875	6	0.343		
7-1/2	9.499	8.750	8	0.343		
8	10.374	9.625	6	0.406		
10	12.374	11.625	8	0.406		
11-1/2	13.874	13.125	8	0.406		
14	18.375	17.250	8	0.531		
16	20.375	19.250	8	0.531		

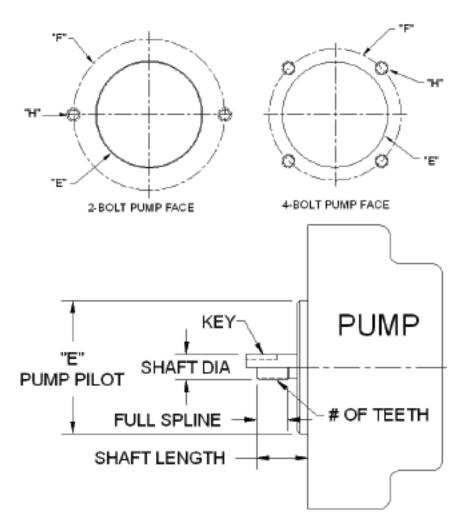
6875 US Highway 131 Fife Lake, MI 49633

Phone: 231-879-3372 | Fax: 231-879-4330

www.hayescouplings.com



Standard SAE Pump Information



PUMP 2-BOLT PUMP		4-BOLT PUMP			SHAFT DIMENSIONS							
MOUNT FLANGE & SHAFT SIZE SAE J744C	"E" BORE DIA	"F" B.C.	"G" C'BORE DIA	"H" TAPPED HOLES	"E" BORE DIA	"F" B.C.	"G" C'BORE DIA	"H" TAPPED HOLES	SPLINE	SPLINE SHAFT LENGTH	BORE & KEY	BORE & KEY SHAFT LENGTH
A-A	2.000	3.250	7.000	5/16-18					9T 20/40	1.060	1/2"	1.060
Α	3.250	4.187	7.000	3/8-16					9T 16/32	1.248	5/8"	1.248
									11T 16/32	1.490	3/4"	1.248
В	4.000	E 7E0	5.750 10.500	1/2-13	4.000 5	5.000	10.500	1/2-13	13T 16/32	1.622	7/8"	1.622
B-B	4.000	4.000 5.750							15T 16/32	1.810	1"	1.810
С	5.000 7.125	000 7425 4250	12.500	0 5/8-11	11 5.000	000 6.375	12.500 1/2-13	1/2 12	14T 12/24	2.185	1-1/4"	2.185
C-C		7.125	12.500 5/0-11	5/0-11				1/2-13	17T 12/24	2.435	1-1/2"	2.435
D	6.000	9.000	14.000	3/4-10	6.000	9.000	14.000	3/4-10	13T 8/16	2.935	1-3/4"	2.935
E	6.500	12.500	16.000	1"-8	6.500	12.500	16.000	3/4-10	13T 8/16	2.935	1-3/4"	2.935
F	7.000	13.781	18.000	1"-8	7.000	13.781	18.000	1"-8	15T 8/16	3.435	NONE	NONE

6875 US Highway 131 Fife Lake, MI 49633

Phone: 231-879-3372 | Fax: 231-879-4330

www.hayescouplings.com



Easy fill in the blank coupling specification (Just fill in then email or fax)

Name:	Company:
Name.	Company.

Phone: ______ Email: _____

